

Cottage Homes Package



Cottage Homes Program Application Process

The following guidelines are meant to assist you in the application process of obtaining a permit to build one of the Cottage Homes. Failure to follow these guidelines may delay the issuance of your permit.

Step 1: Please review the Cottage Homes floor plans and elevations, included with the Cottage Homes package. Choose which model you would like to build.

Step 2: Determine if the model you have selected to build will be approved for the intended lot. This can be done through the Planning Division. They can be contacted at 407.688.5183

Step 3: Submit for permit. The following information will need to be submitted:

- Model Selection Form (Signed)
- Application Process Form (Signed)
- Cottage Homes Owner Agreement (Signed/Notarized)
- Proof of Ownership (of the lot)
- Signed & sealed certified Survey (responsibility of the applicant to provide)

Step 4: The submittal information will be reviewed. Standard permit information will be collected such as licensed contractor information.

Step 5: The permit will be issued, upon approval of the submitted documents. Standard permit fees and any applicable impact fees will be required to be paid.

• Upon issuance you will receive a stamped/approved copy of construction documents

Truss Engineering

An engineered truss package will be provided as part of your construction documents. The applicant will be required to contract with a truss engineer to have the trusses fabricated, based off of the approved design. No changes to the truss design are permitted. It is recommended to have this completed prior to going vertical on the home as to not experience a delay in construction.

Revisions

No revisions to the home will be permitted for this project. Any alternate construction that differs from the engineered plans will be required to be removed and re-built to the standards of the plans. (Exception: Product Approval)

Product Approval

Each model has a specific product approval package. Upon issuance of your permit please read the product approval guidelines and any changes will need to be reflected on a new product approval specification form and submitted for review.

Applicant's Signature:	D-4
Applicant's Signature.	Date:



Cottage Homes Program Model Selection

Please complete the following and include this form with your Building	Permit submitta
MODEL SELECTED:	
APPLICANT NAME:	
ADDI ICANT SIGNATURE:	



Cottage Homes Program Owner Agreement

The applicant must agree to the following guidelines: (*Please initial to the left of each statement*)

	Parcels or lots must be within the cor	porate limits of the City of Sanford
	Parcels must be zoned or eligible for	single family residential development
	1	amily residential development may utilize the Final Construction ng parcels and non-conforming parcels.)
	A site plan consistent with all Land D the Final Construction Documents	Development Regulations must be submitted prior to the release of
	Proof of ownership and a survey mus	st be submitted prior to the release of Final Construction Documents
	A Building Permit must be on file pri	ior to the release of the Final Construction Documents
	building contractors for construction Final Construction Documents may use outside the City limits. However	were acquired by the City as intellectual property for use by local of single family residential homes with the City limits only. The be provided for a fee, to be established by the City Commission, for , the City will provide no guarantee that other jurisdictions will wed master filed Final Construction Documents.
Property Ad	ldress:	
Applicant N	Jame:	
Applicant Si	ignature:	Date:
STATE OF I	FLORIDA DF	
The foregoi	ng instrument was acknowledged before me b	y means of [] physical presence or [] online notarization, this day
of	, 20, by	(name of person acknowledging) who is [] personally
known to m	e; or [] has produced	as identification.
		Signature of Notary Public (Seal)



1-Story 1 Bedroom / 1 Bath 1125 Square Feet (Total Under Roof) 243 Square Feet (Garage)

Elevations



Model 1B
Master File Permit # MAS20-000004



Model 1B-F2
Master File Permit # MAS20-000005

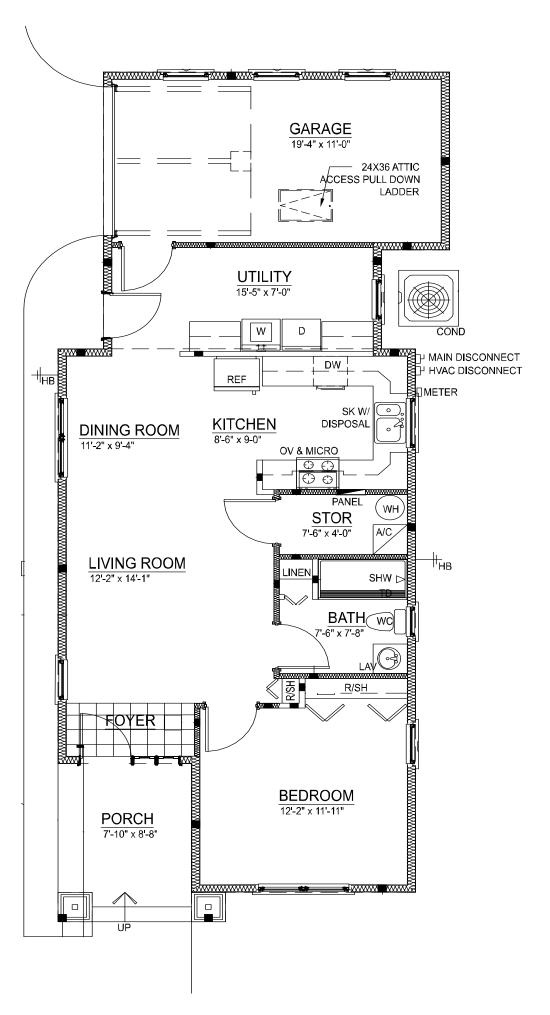


Model 1B-R (flipped) Master File Permit # MAS20-000006



Model 1B-R-F2 (flipped) Master File Permit # MAS20-000007

Cottage Model 1B Floor Plan





2-Story 2 Bedroom / 2.5 Bath 1756 Square Feet (Total Under Roof) 244 Square Feet (Garage)

Elevations

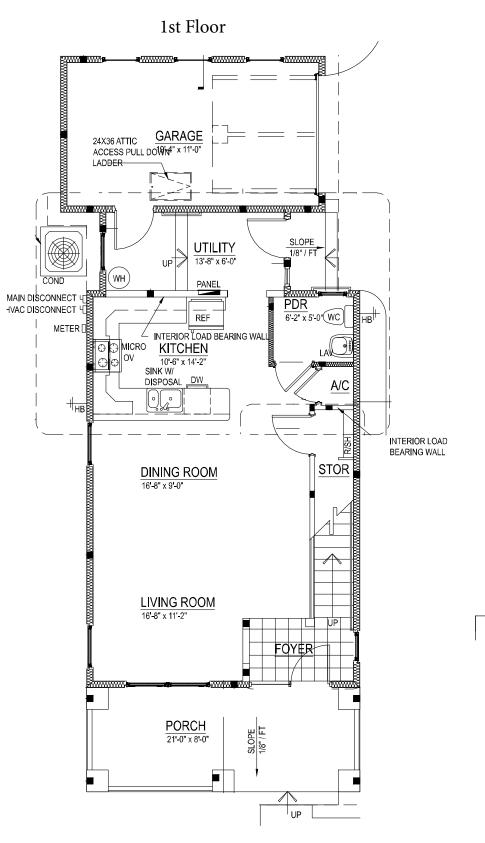


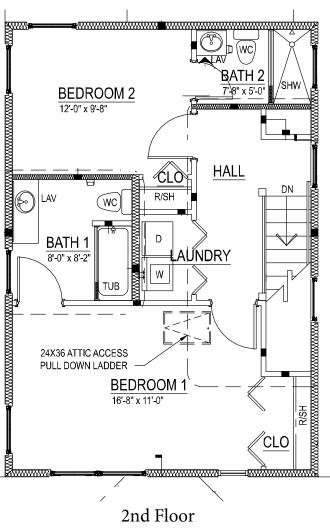
Model 2B Master File Permit # MAS20-000008



Model 2B-F2
Master File Permit # MAS20-000009

Cottage Model 2B Floor Plan







1-Story 2 Bedroom / 2 Bath 1546 Square Feet (Total Under Roof)

Elevations

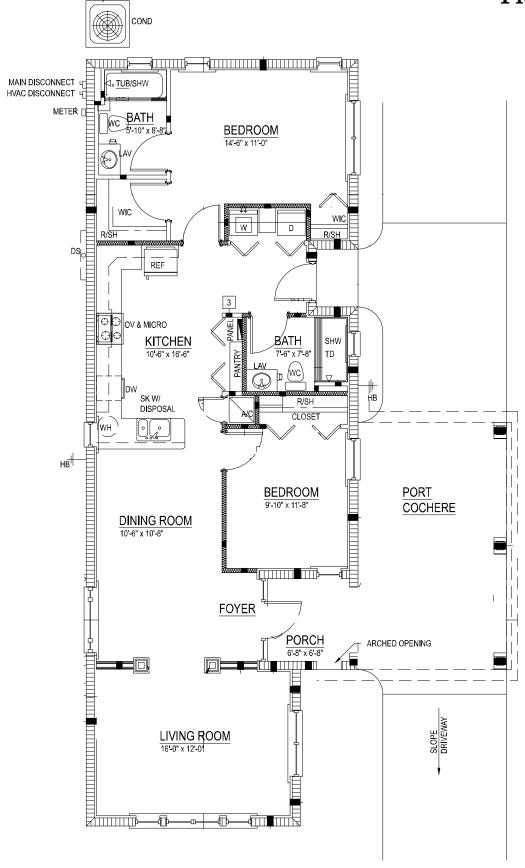
Model 3B Master File Permit # MAS20-000010



Model 3B-F2
Master File Permit # MAS20-000011



Cottage Model 3B Floor Plan





2-Story 2 Bedroom / 2.5 Bath 2507 Square Feet (Total Under Roof) 216 Square Feet (Garage)

Elevations



Model 4B Master File Permit # MAS20-000012



Model 4B-F2
Master File Permit # MAS20-000013

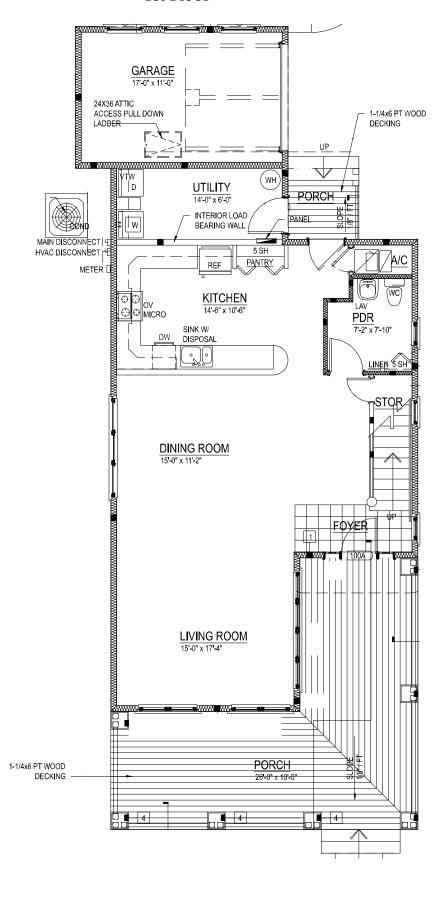


Model 4B-R (flipped) Master File Permit # MAS20-000014

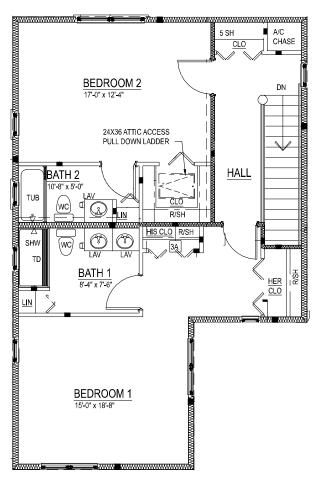


Model 4B-R-F2 (flipped) Master File Permit # MAS20-000015

1st Floor



Cottage Model 4B Floor Plan



2nd Floor